

## MONTHLY MEMBERSHIP PROGRESS REPORT

## District 13 OH5

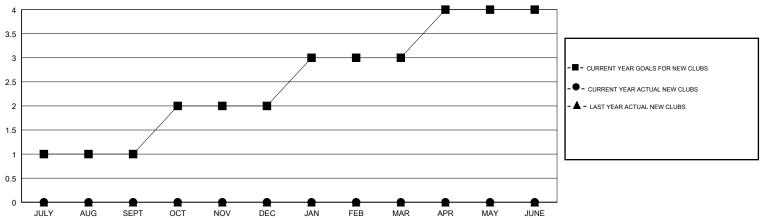
Results as of: 04/30/2018

# GMT: CINDY GREGG LOCATION OHIO GMT CA Clubs Members

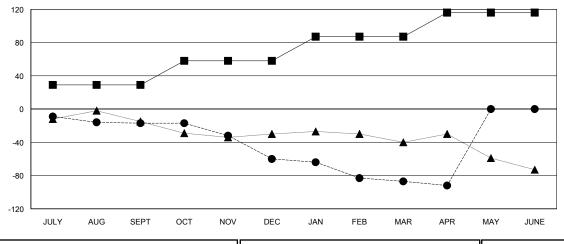
Clubs					
RESULTS FOR 2017-2018					
QUARTER	NEW CLUB GOAL	NEW CLUBS	DROPPED CLUBS		
JULY/AUG/SEPT	1	0	0		
OCT/NOV/DEC	1	0	0		
JAN/FEB/MAR	1	0	1		
APR/MAY/JUNE	1	0	0		

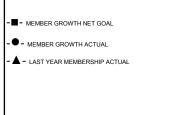
Members					
RESULTS FOR 2017-2018					
QUARTER	MEMBER GROWTH NET GOAL	MEMBER GROWTH ACTUAL	DROPPED MEMBERS ACTUAL (including transfers)		
JULY/AUG/SEPT	29	29	41		
OCT/NOV/DEC	29	33	70		
JAN/FEB/MAR	29	26	48		
APR/MAY/JUNE	29	10	15		

## GOALS AND ACTUAL NEW CLUBS CUMULATIVE



### GOALS AND ACTUAL MEMBERS CUMULATIVE





DROPPED CLUBS: 1	
DROPPED MEMBERS	
DECEASED	20
CLUB CANCELLED	1
OTHER	153
TOTAL	174

28 CLUBS OF 56 ADDED 1 OR MORE	
NEW MEMBERS	
	ı

GENDER DISTRIBUTION		
MALE	1,175 (75.51%)	
FEMALE	381 (24.49%)	
Women Percentage Fiscal Year Goal: 27%		

CLICK HERE FOR CUMULATIVE	
MEMBERSHIP DATA	

TOTAL FAMILY UNIT MEMBERS 195

FAMILY MEMBERS PAYING HALF 98

DUES